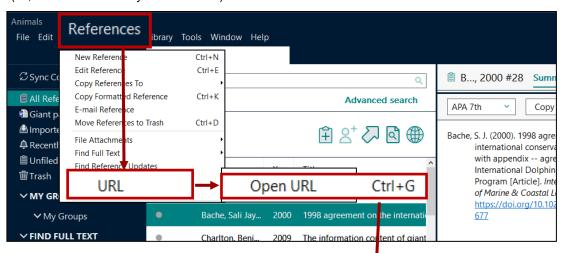


Open Link: Locate and attach PDF

Point directly to the article website and get full text, if available and attach PDF to your library

Step 1: Locate PDF full text

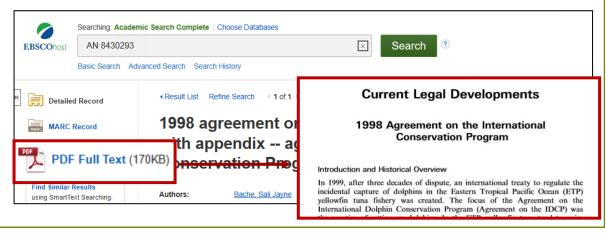
Highlight the reference.
Select from the top bar menu: References > URL > Open URL
(Or, use the shortcut key CRTL + G)



Publisher recognizes HKUL proxy string and prompts for HKUL Authentication

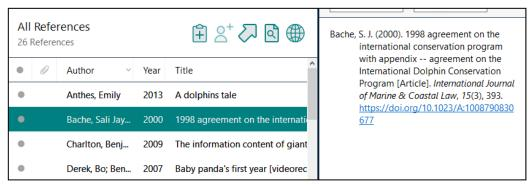


Save the PDF from the database

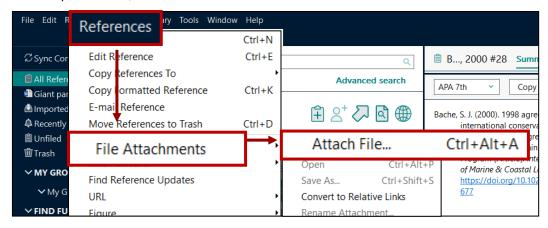


Step 2: Link to PDF full text

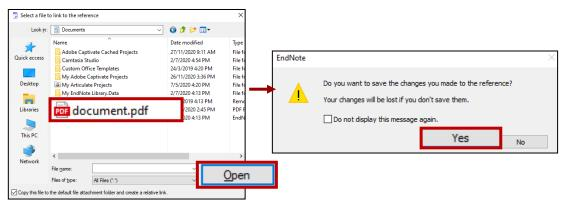
1 Highlight the reference in your library.



From top bar menu, select References > File Attachments > Attach File.



Select the PDF file you have saved in Step 1, click on Open and Yes to save changes.



A paper clip icon will be displayed against the reference.

