

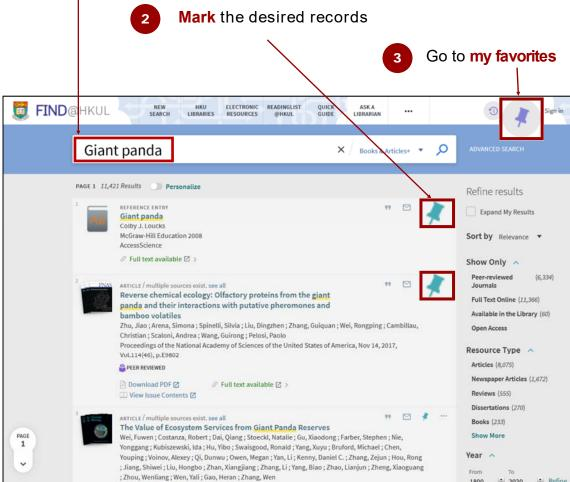
Build Your Library

1. Direct Export - Find@HKUL

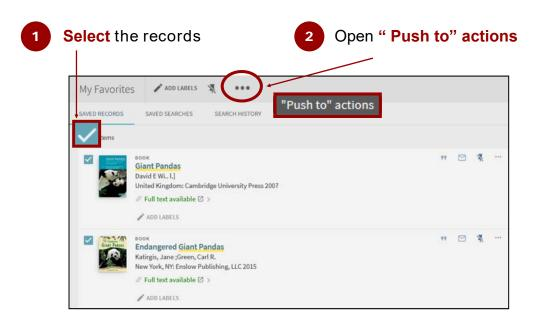


Step 1 Search Find@HKUL and select records

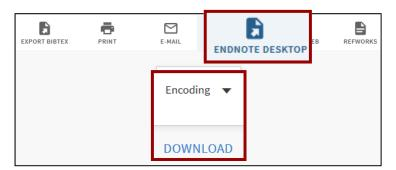
1 Enter your search statement



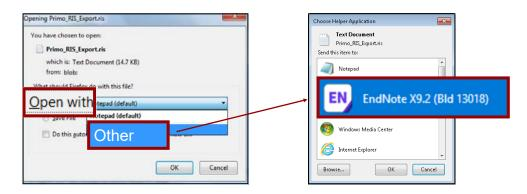
Step 2 Export records to Endnote



3 Select ENDNOTE DESKTOP and click on DOWNLOAD



First time user should select Other > Endnote X9 (Bld 13018) against Open With



The results will be imported into your Endnote library

